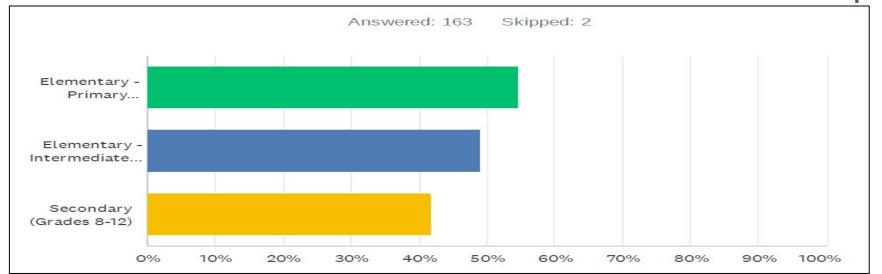




What Grade(s) are your children?

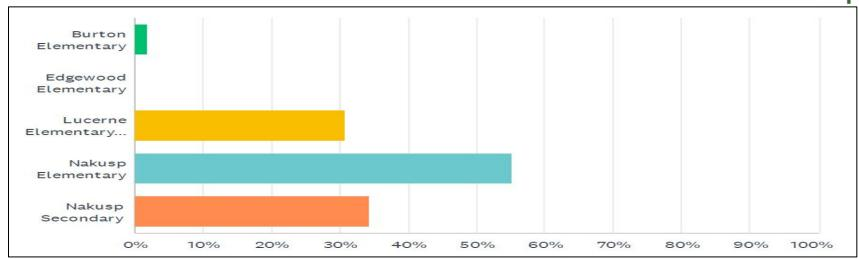




ANSWER CHOICES	RESPONSES	
Elementary - Primary (Kindergarten to Grade 3)	54.60%	89
Elementary - Intermediate (Grades 4-7)	49.08%	80
Secondary (Grades 8-12)	41.72%	68
Total Respondents: 163		

What school(s) do(es) your child(ren) go to?

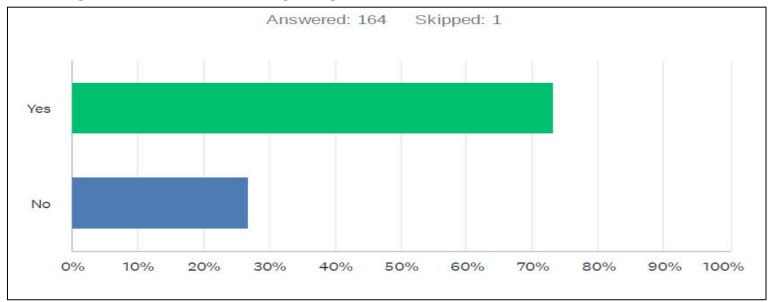




ANSWER CHOICES	RESPONSES	RESPONSES	
Burton Elementary	1.84%	3	
Edgewood Elementary	0.00%	0	
Lucerne Elementary Secondary	30.67%	50	
Nakusp Elementary	55.21%	90	
Nakusp Secondary	34.36%	56	
Total Respondents: 163			

Parent & Guardian - Do you feel you have the necessary info to fully consider this proposal?

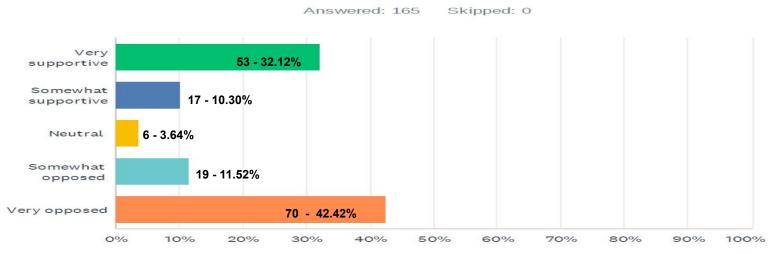




ANSWER CHOICES	RESPONSES	
Yes	73.17%	120
No	26.83%	44
TOTAL		164

Parent & Guardian Support - How do feel about the idea?

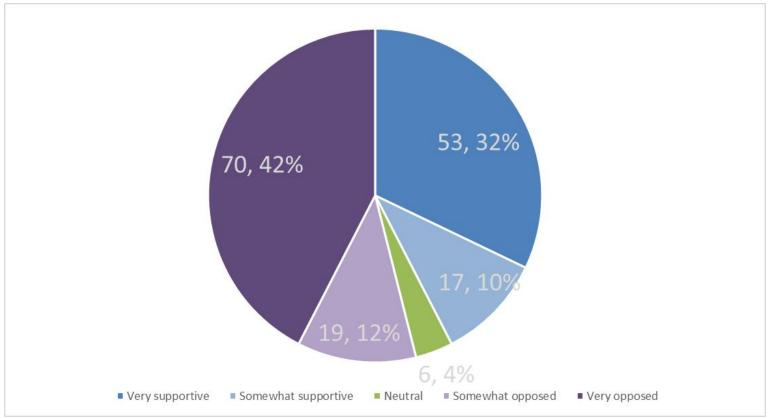




ANSWER CHOICES	RESPONSES	
Very supportive	32.12%	53
Somewhat supportive	10.30%	17
Neutral	3.64%	6
Somewhat opposed	11.52%	19
Very opposed	42.42%	70
TOTAL		165

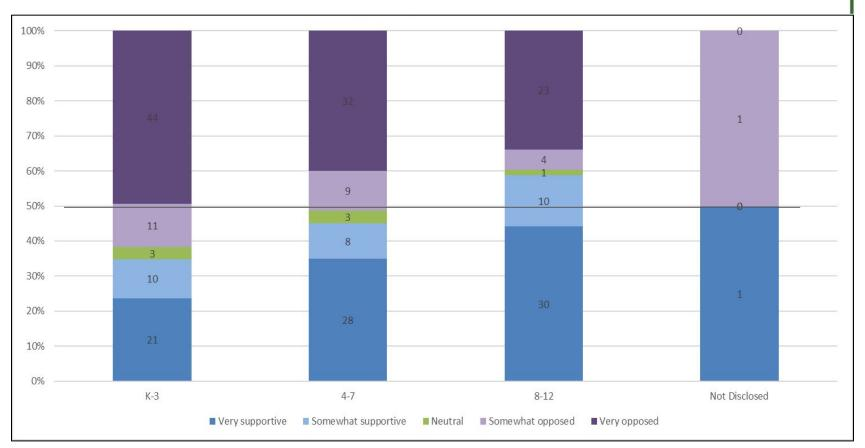
Parent & Guardian Support - How do feel about the idea? (Equal weighting to each respondent)





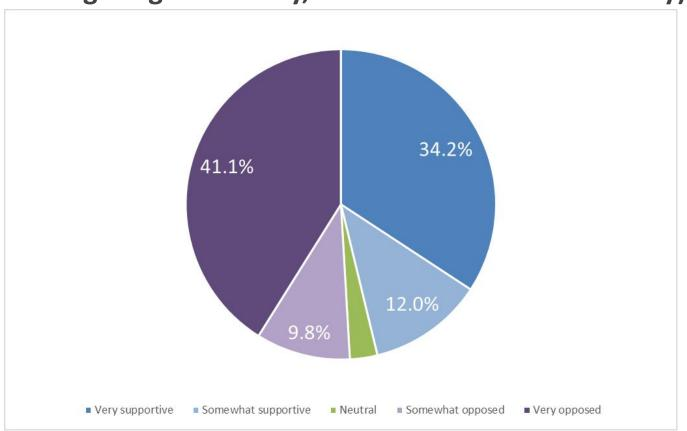
Parent & Guardian Support by Grade





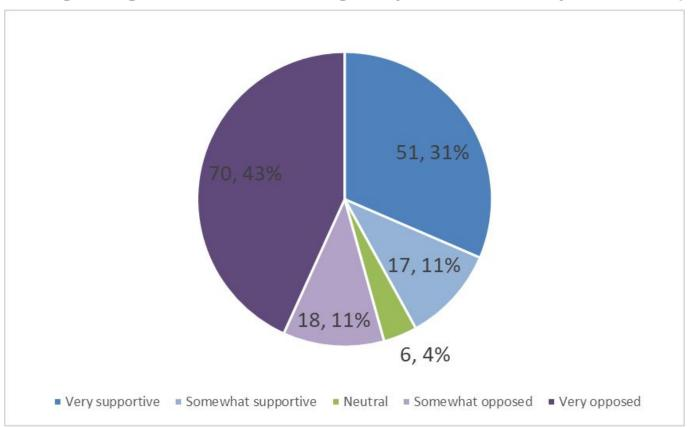
Parent & Guardian Support - How do feel about the idea? (Equal weighting to Primary, Intermediate and Secondary)





Parent & Guardian Support - How do feel about the idea (equal weighting to each school group over 10 respondents)?



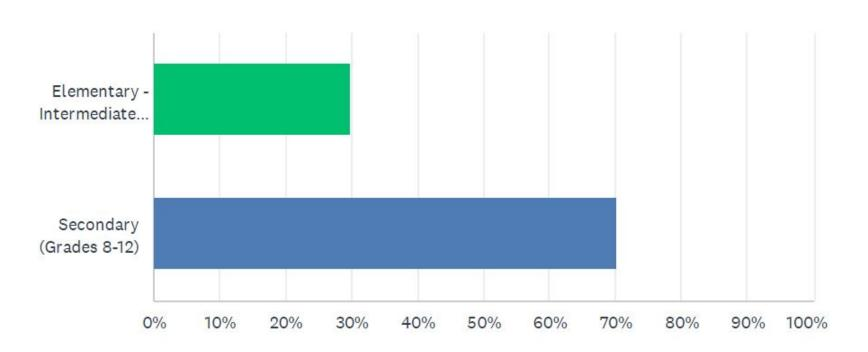






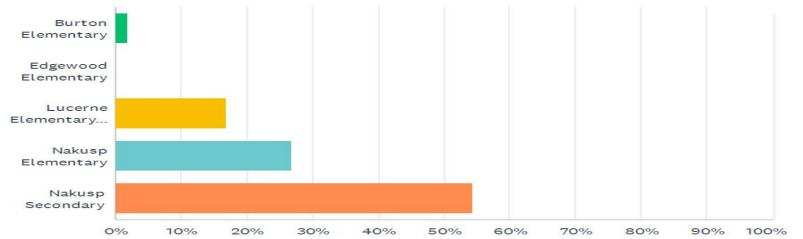
Students - What Grade Are You In?

Answered: 204 Skipped: 4



Students - What School Do You Go To?



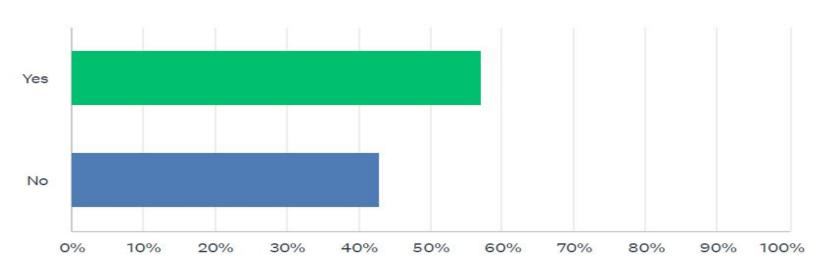


ANSWER CHOICES	RESPONSES	
Burton Elementary	1.92%	4
Edgewood Elementary	0.00%	0
Lucerne Elementary Secondary	16.83%	35
Nakusp Elementary	26.92%	56
Nakusp Secondary	54.33%	113
TOTAL		208

Students - Do you ride the School Bus?



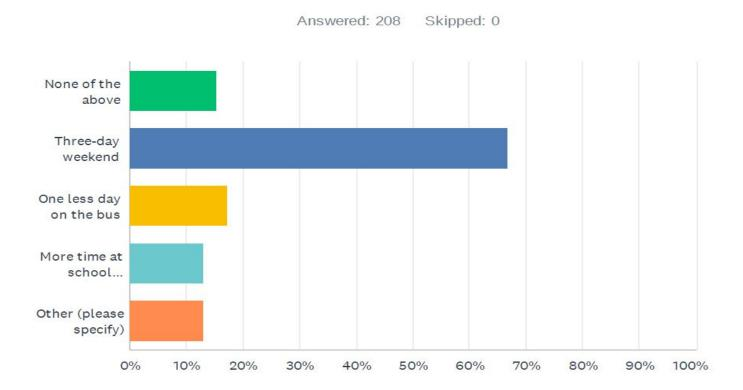




ANSWER CHOICES	RESPONSES	
Yes	57.21%	119
No	42.79%	89
TOTAL		208
		17

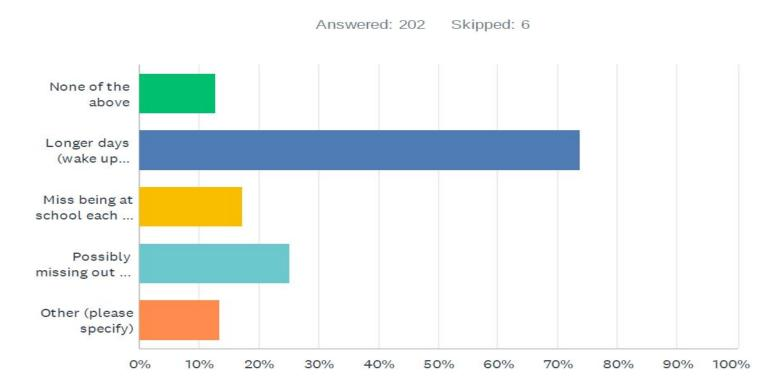


Students - What aspects would be positive for you?



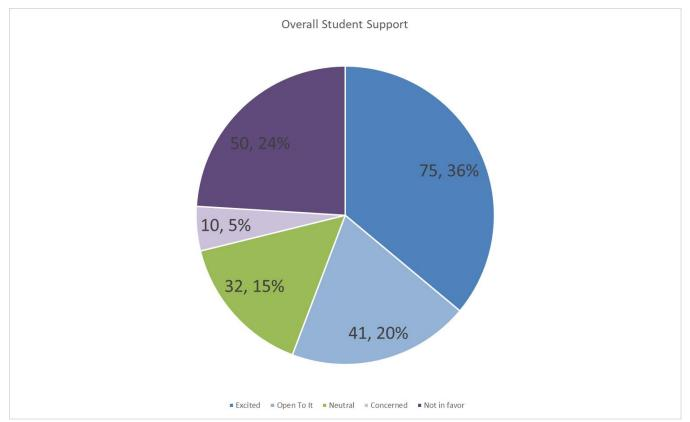


Students - What aspects would be negative for you?



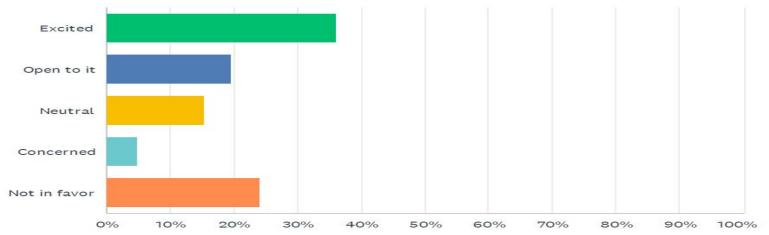
Students - How do you feel about the idea of a 4-Day School week?





Students - How do you feel about the idea of a 4-Day School week?

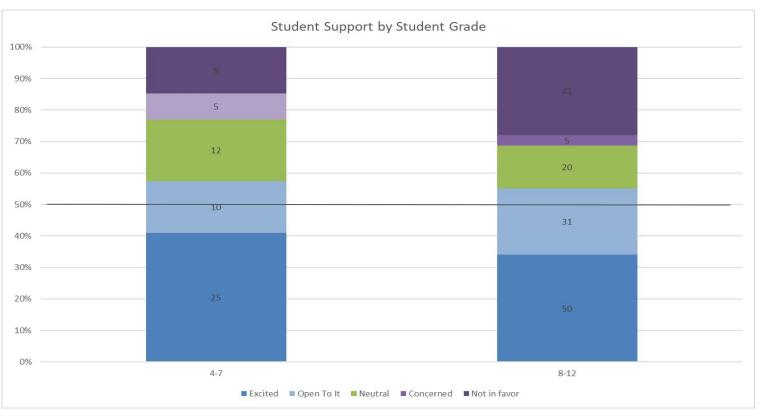




ANSWER CHOICES	RESPONSES	
Excited	36.06%	75
Open to it	19.71%	41
Neutral	15.38%	32
Concerned	4.81%	10
Not in favor	24.04%	50
TOTAL		208

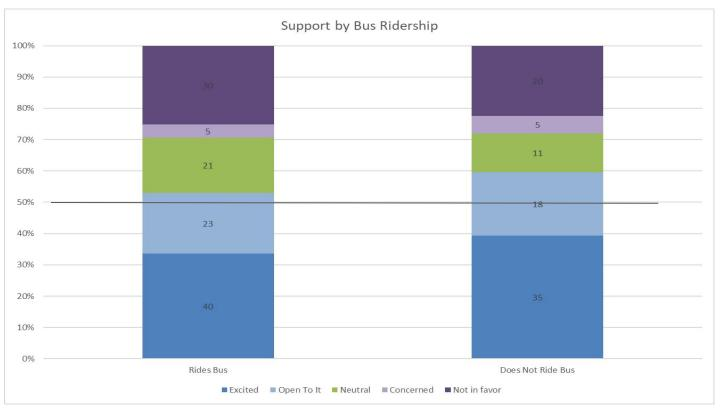
Students - How do you feel about the idea of a 4-Day School week? - By Student Grade.





Students - How do you feel about the idea of a 4-Day School week? - By Bus Ridership



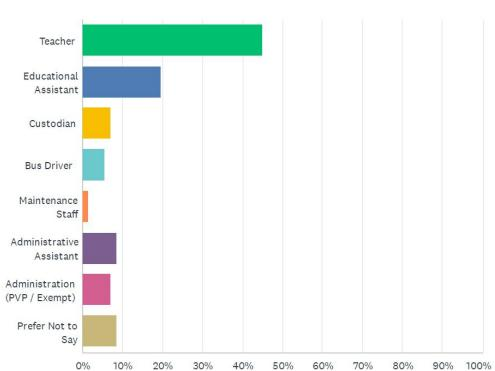




Staff Respondents



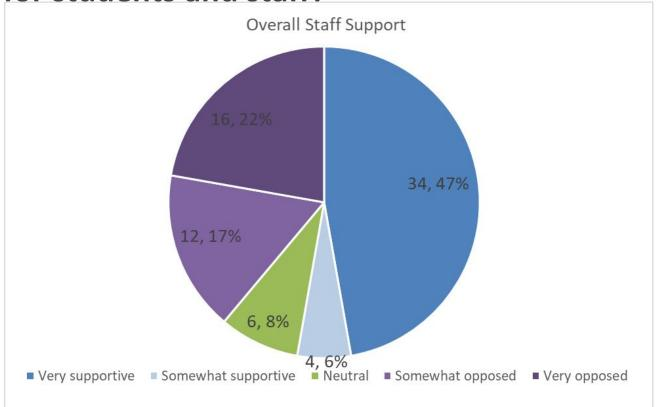
Answered: 71 Skipped: 1



ANSWER CHOICES	RESPONSES	
Teacher	45.07%	32
Educational Assistant	19.72%	14
Custodian	7.04%	5
Bus Driver	5.63%	4
Maintenance Staff	1.41%	1
Administrative Assistant	8.45%	6
Administration (PVP / Exempt)	7.04%	5
Prefer Not to Say	8.45%	6
Total Respondents: 71		

Staff - How do feel about the idea of a 4-Day School Week for students and staff?



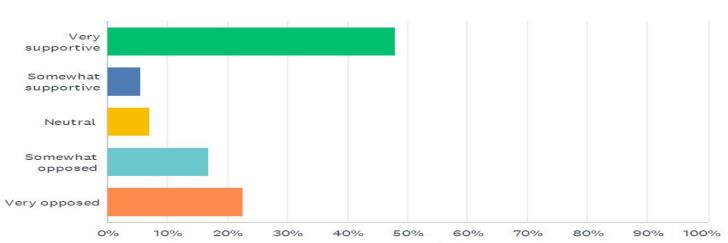


Staff - How do feel about the idea of a 4-Day School Week for students and staff?

Answered: 71

Skipped: 1

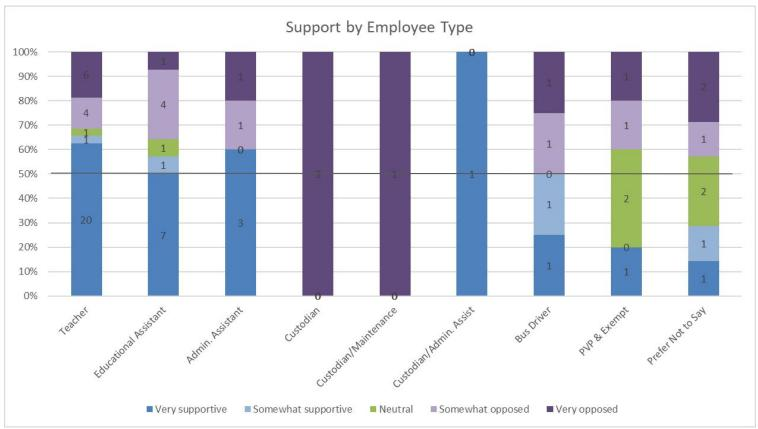




ANSWER CHOICES	RESPONSES	
Very supportive	47.89%	34
Somewhat supportive	5.63%	4
Neutral	7.04%	5
Somewhat opposed	16.90%	12
Very opposed	22.54%	16
TOTAL		71

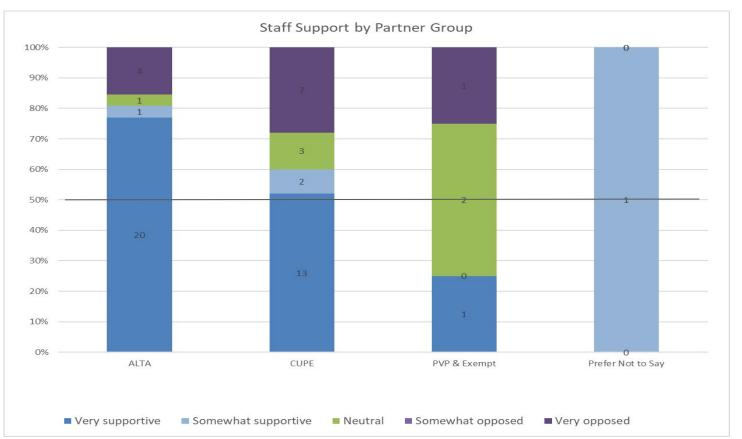
Staff Support By Employee Type





Staff Support By Partner Group







Parent & Guardian Support by School



